Release of 2024 GCE N-Level Exam Results

Marsiling Secondary School Monday, 16 December 2024







Dear students,

You have worked hard to reach this stage. Let's celebrate your efforts!



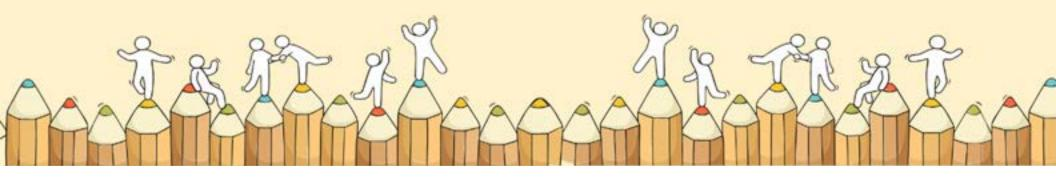
Finally, we are going to get our results!

Remember that while everyone's educational journey is different, we can each have a fulfilling outcome!

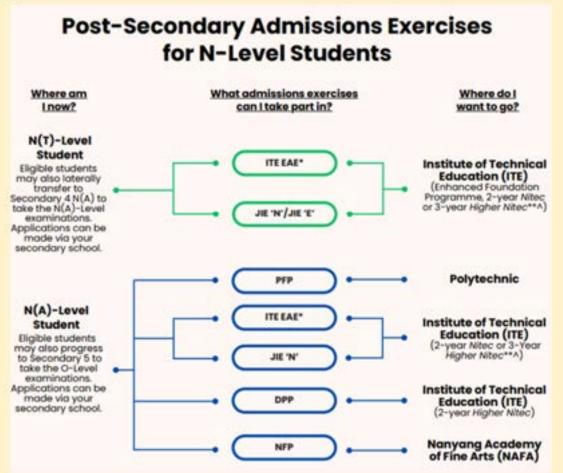


Admin Briefing for Students

Things to note









https://www.moe.gov.sq/post-secondary/admissions

For more information on applying to these courses, you can visit https://www.moe.gov.sg/post-secondary/admissions

For the list of 3-year Higher Nitec courses, please visit https://www.ite.edu.sg/courses/full-time-courses/nitec-and-3-year-higher-nitec

Source: A Guide to Post-Secondary Admissions Exercises

Key Dates for Jan 2025 Intake Exercise

Key Activity	Period for 2-Year and 3-Year Nitec Courses, and 3-Year and 4-year Higher Nitec courses	Remarks		
1st Phase (Main Phase)				
Application	16 Dec 2024 (2.30pm) to 19 Dec 2024 (5pm)	Apply through the Internet at https://www.ite.edu.sg with NRIC / FIN and Date of Birth. You may also apply using SingPass.		
Release of Results	30 Dec 2024 at 9am	Check results at https://istudent.ite.edu.sg with web ID and password		
Acceptance of Course Offer Period	30 Dec 2024 to 3 Jan 2025	Accept course offer at https://istudent.ite.edu.sg with web ID and password		
2nd Phase (Late Application/Appeal Phase)				
Application	30 Dec 2024 to 3 Jan 2025	Apply through the Internet at https://istudent.ite.edu.sg with NRIC / FIN and Date of Birth. You may also apply using SingPass.		
Release of Results	10 Jan 2025 at 9am	Check results at https://istudent.ite.edu.sg with web ID and password		
Acceptance of Course Offer Period	10 Jan 2025 to 12 Jan 2025	Accept course offer at https://istudent.ite.edu.sg with web ID and password		
3rd Phase (Final Top-up	Phase)			
Application	1st Top-up Phase Application - 10 Jan to 17 Jan 2025 2nd Top-up Phase Application - 23 Jan to 7 Feb 2025	Apply through the Internet at https://istudent.ite.edu.sg with NRIC / FIN and Date of Birth. You may also apply using SingPass.		
Release of Results	1st Top-up Phase - 14 Jan to 23 Jan 2025 2nd Top-up Phase - 23 Jan to 13 Feb 2025	Check results at https://istudent.ite.edu.sg with web ID and password		
Acceptance of Course Offer Period	1 st Top-up Phase - 14 Jan to 23 Jan 2025 2 nd Top-up Phase - 23 Jan to 13 Feb 2025	Accept course offer at https://istudent.ite.edu.sg with web ID and password		
Jan 2025 Intake Term Commencement Date: 13 Jan 2025				

Key Dates for Jan 2025 intake

All N(A)*/N(T) school leavers are to submit an application during the 1st
 Phase (Main Phase) between 16 Dec 2024 (2.30pm) to 19 Dec 2024 (5pm)
 Application results for the 1st Phase will be released on 30 Dec 2024 at 9am.

- Acceptance/ Rejection phase of ITE offers
 (ITE application portal): Between 30 Dec 2024 9am to 3 Jan 2025.
 2nd Phase (Late Application/Appeal Phase):
 Application results for the 2nd Phase: 10 Jan 2025 at 9am.
- 3. 3rd Phase (Final Top-up Phase): 10 Jan to 17 Jan 2025 and 23 Jan to 7 Feb 2025 for courses with vacancies.

 Application results: Between 14 Jan to 23 Jan 2025 & 23 Jan to 13 Feb 2025.

*N(A) students progressing to ITE

IMPORTANT

Release of Course Interview Details (Shortlisting for Interview)

Applicants who have applied for courses under Aptitude-Based Admission are to check if they are shortlisted for interview. For other courses, applicants are not required to attend interview and the selection and posting to a course will be based on merit and choice.

- Go to https://istudent.ite.edu.sg
- Login using your User ID & Password
- Click 'Self-Service' followed by 'Student Admission' then 'View Application Results' to check if you are shortlisted for interview

Shortlisted applicants who have provided a valid email address and mobile phone number during the application will also be notified via your email and mobile phone.

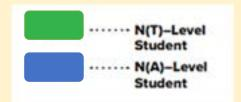
Interviews

 Report to your shortlisted College for interview (this is only applicable to applicants who have applied for courses under Aptitude-Based Admission and are shortlisted for interview) Fri 20 Dec 2024 (from 2pm)

Mon 23 Dec 2024 or Thu 26 Dec 2024

Application Timeline

Admissions Exercises	JIE 'N' JIE 'E' NFP DPP	PFP DPP
	(1st window of applications)	(2 nd window of applications)
Application Period	Dec 2024	Jan 2025



Details of Admissions Exercises

16 Dec 2024 (2.30pm) to 19 Dec 2024 (5pm).

January 2025 (O-Levels results release day)

PFP – Polytechnic Foundation Programme

PFP is a one-year programme that offers a practice-oriented curriculum taught by polytechnic lecturers to better prepare polytechnic-bound Secondary 4 N(A) students for entry into selected polytechnic diploma courses. PFP students are given provisional places diploma programmes, subject to them passing modules in the one-year programme.

PFP: go.gov.sg/pfp

JIE 'N'/JIE 'E' – Joint Intake Exercise

The JIE 'N' is for 2-year Nitec or 3-year Higher Nitec courses offered by ITE. The JIE 'E' is for GCE N(T) students to apply for the 3-year Nitec course with Enhanced Nitec Foundation Programme.

JIE 'N'/JIE 'E': go.gov.sg/applyjie

DPP – Direct-Entry-Scheme to Polytechnic Programme

DPP allows Secondary 4N(A) students to be admitted directly into selected 2-year Higher Nitec programmes at ITE without having to sit for the O-Level examinations or undergo a Nitec DPP students programme. successfully complete their Higher Nitec courses at ITE and attain the required qualifying Grade Average (GPA) scores are guaranteed a place in a polytechnic diploma course mapped to their Higher Nite course.

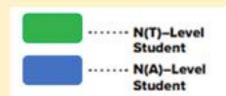
DPP: go.gov.sg/applydpp



NFP – NAFA Foundation Programme

NFP is a one-year practice-based programme that prepares N(A) Level holders to pursue a diploma in the creative arts. NFP students who successfully complete the programme will be offered a place in their chosen diploma course at NAFA.

NFP: go.gov.sg/applynafafp



DPP posting results: 20 DEC

POLYTECHNIC FOUNDATION PROGRAMME (PFP)

Essential Things You Need to Know

1. What is the PFP?

- A foundation year at the polytechnics that:
 - Prepares well-performing Sec 4N(A) students for entry into relevant polytechnic diploma courses
 - Serves as an alternative to Sec 5.
- Conducted over two academic semesters at the polytechnics
- Students must pass all PFP modules in order to progress to their respective, pre-selected diploma courses.

2. Am I eligible for PFP 2025?

You are eligible for the PFP if you:

- ☐ Sat for GCE N-Level exams as a school candidate in 2024
- ☐ Have obtained an ELMAB3 aggregate of 12 points or less (before deduction of CCA bonus points)
- ☐ Met subject-specific entry requirements as listed on the PFP portal

If you can check all 3 boxes above, you're eligible!(Note: Eligibility does <u>not</u> guarantee you a place in a PFP course)

If you had offered GCE O-Level examination subjects in 2024, you may refer to this table for the equivalent grade to compute your ELMAB3 aggregate:

GCE 'O' Level Grade	Converted Grade
A1-B3	1
B4-C6	2
D7	3
E8	4

3. How do I apply?

- Upon release of the GCE O-Level results, all PFPeligible students will receive Form P containing a PFP PIN that allows them to apply for the PFP at this link.
- You may select up to five course choices.
- Remember to provide updated contact details in your application to allow the polytechnics to contact you if necessary.

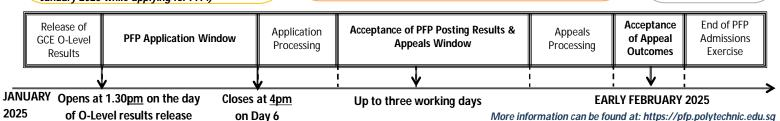
(Note: You should continue to attend Sec 5 from 2 January 2025 while applying for PFP.)

4. How will I be informed of the outcome?

- You should log in to the PFP portal to check your application outcomes on the day of PFP posting results release.
- You will then have to indicate if you wish to accept/reject/appeal the offer.
- If you do not select any option, your offer will become invalid and you will be required to continue with your classes in Sec 5/DPP. (Note: If your appeal is successful, your original offer will be voided, regardless of whether you accept the new PFP offer.)

5. What happens next?

- If you accept your offer, you will receive an enrolment package from the polytechnic in February/March 2025.
- The PFP year will start in April 2025.



Direct-Entry-Scheme to Polytechnic Programme (DPP) for Eligible Students

- ELMAB3 aggregate of <u>19 points or less</u> and meet coursespecific Minimum Entry Requirements.
- Students accepted into the DPP will enrol into 2-yr Higher Nitec courses at ITE, and are subsequently guaranteed a place in a polytechnic diploma course mapped to their Higher Nitec, subject to them meeting the Grade Point Average (GPA) requirements.
- You should apply for the DPP from 16 to 19 Dec 2024.
- Results & acceptance or rejection of DPP offer: 20 to 26 Dec
 2024
- Students who <u>are applying for DPP should still submit an</u> <u>application</u> to enrol in Secondary 5 in 2024.

DIRECT-ENTRY-SCHEME TO POLYTECHNIC PROGRAMME (DPP)

5 Things You Need to Know

1. What is the DPP?

- Prepares Sec 4N(A) students for progression into selected polytechnic diploma courses via a 2-year Higher Nitec programme at ITE, and a 10-week DPP preparatory course
 Serves as an alternative to Sec 5
- DPP students who meet the minimum qualifying GPA score are guaranteed a place in a polytechnic diploma course mapped to the *Higher Nitec* course. (Refer to https://www.ite.edu.sg/admissions/full-time-courses/highernitec-dpp for course mapping.)
- About 1,200 places offered across 18 Higher Nitec courses

2. Am I eligible for DPP?

- Sec 4N(A) student who has sat for GCE N-Level exams in 2024
- ☐ Obtained ELMAB3 aggregate of 19 points or less (before deduction of CCA bonus points)
- ☐ Meet course-specific entry requirements
- If you can check all 3 boxes above, you're eligible! (Note: Eligibility does not guarantee placement.)

If you have offered GCE O-Level examination subjects in 2024, you may refer to this table for the equivalent grade to compute your ELMAB3 aggregate:

GCE O-Level Grade	Converted Grade
A1-B3	1
B4-C6	2
D7	3
E8	4

3. How do I apply?

- Upon release of the GCE N-Level results, all DPP-eligible students may apply for DPP Higher Nitec courses via the ITE website (https://www.ite.edu.sq).
- You may select up to 12 course choices.
- Remember to provide updated contact details in your application so that ITE can contact you if necessary.

4. How will I know the outcome?

- You should check your DPP posting results online on the morning of the release of the DPP posting results.
- You will then have to indicate if you wish to accept/reject/appeal the offer.
- Your offer will be void if you do not accept the offer by the stipulated date. You will be required to continue with your classes in Sec 5, or with your Nitec / Higher Nitec course if your application via JIE 'N' is successful,

5. What happens next?

Upon accepting your DPP offer, you will attend a 10-week DPP preparatory programme starting from Jan 2025.

DPP Application Release of End of DPP Release of DPP Release of Accept/Reject/ **Application** Release of GCE **Application DPP Posting** GCE N-Level **DPP Posting** for newly-Admissions Application **Appeal** O-Level Results Processing Processing Results eligible students Results Exercise Results **Early February** January 2025 December 2024 2025

Key Pointers for Students on ITE's Joint Intake Exercise (JIE)

ALL students in N(T) and N(A) students (who are not progressing to 5N(A) or repeating 4N(A)) are eligible for

Those who were unsuccessful in EAE are also eligible for JIE.

Participation in JIE Main Phase is key to securing a place in

Use all 12 JIE choices wisely, as competition for 3-year Higher Nitec courses is keen!

Do consult your teachers / ECG counsellors to help you make your choices!

Do use the Last Aggregate Score (LAS) published in ITE's admission portal to help you make your course choices. If you have received an additional letter, then you are eligible for the Enhanced Foundation Programme (EFP).

If you are eligible for EFP, make sure you apply for both the EFP and the 2-year Nitec/3-year Higher Nitec!

The EFP helps to build the necessary literacy and numeracy foundations that will enable you to successfully complete your course!

If you are counter-offered a course, accept it first before appealing for another course you may be more interested in!

STEP-BY-STEP INFORMATION FOR JIE APPLICATION

Online Application for

2-Year Nitec and 3-Year Higher Nitec Courses

3-Year Nitec/4-year Higher Nitec Course with EFP

(for N(T) students with 0, 1 "N" pass)

- Go to https://www.ite.edu.sg.
- 2. Click



icon.

3. Under JIE 'N', click Apply Now icon to link to the application website

Under JIE 'E', click Application website

- 4. At the application website:
 - a) Enter NRIC / FIN and Date of Birth to start application. You may also apply using SingPass.
 - b) Upon completion of application, applicants will receive their web ID and password.

STEP-BY-STEP INFORMATION FOR JIE APPLICATION

Checking of Posting Results/Accept Course Offer

2-Year Nitec and 3-Year Higher Nitec Courses

3-Year Nitec/4-year Higher Nitec

Course with EFP

(for N(T) students with 0, 1 "N" pass)

- 1. Go to https://istudent.ite.edu.sg.
- 2. Enter web ID and password.
- 3. Click 'Self-Service' followed by 'Student Admission' followed by 'View Application Results' to view the application results and to accept course offer.

Resources to support you as you receive your results

Receiving your results and making decisions about your post-secondary pathways can be exciting to some, but stressful to others.

Scan this QR code for an infographic with some helpful resources to support you.



https://go.gov.sg/nlevelstudentresource

Thinking about Your Next Step?

Consider these questions...

Where do I want to go?

S...

Who am I?

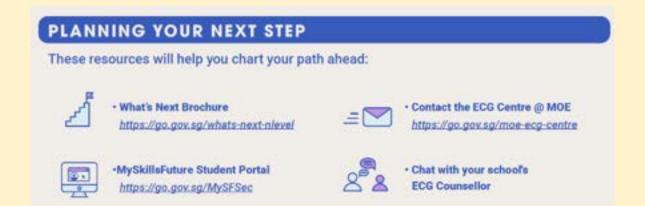
Where Do I want to go?

Exploring Opportunities

How Do I Get There?

Staying Relevant

In the infographic, you can find resources which can help you make informed decisions.



Resources to help you make informed decisions Where do I want to go?

WHAT'S





MySkillsFuture Student Portal

Use the information and tools to explore various education and career pathways and take charge of your future.

Resources to help you make informed decisions

Post-Secondary Education

Learn more about the admissions exercises and programmes



Learn more about the post-secondary education institutions



https://www.moe.gov.sg/post-secondary/admissions

https://moe.gov.sg/post-secondary/overview

Be Empowered

Discover On My Way



About Discover On My Way (D:OMW)

Discover your education and career interests and chart your personal and professional future with **Discover On My Way!** Explore different careers, connect with industry professionals and peers, and get firsthand exposure at various job roles. Let's get you on your way to discovering!

Join Programmes!

We know – deciding on which course to take and what career to pursue isn't easy...

Through programmes organised by NYC and our partners, you'll be able to meet professionals from various industries and youth on the same journey as you.



Outward Bound Job Taster



Esports Events Management Job Taster



Career conversation and discovery



https://go.gov.sg/domw

Concerned about your next steps?

Stop

• Calm yourself down. Take a few deep breaths.

Think

- Think through the different options that are available for you.
- Remember that the N-Level is not the end point and is only one part of your life journey.

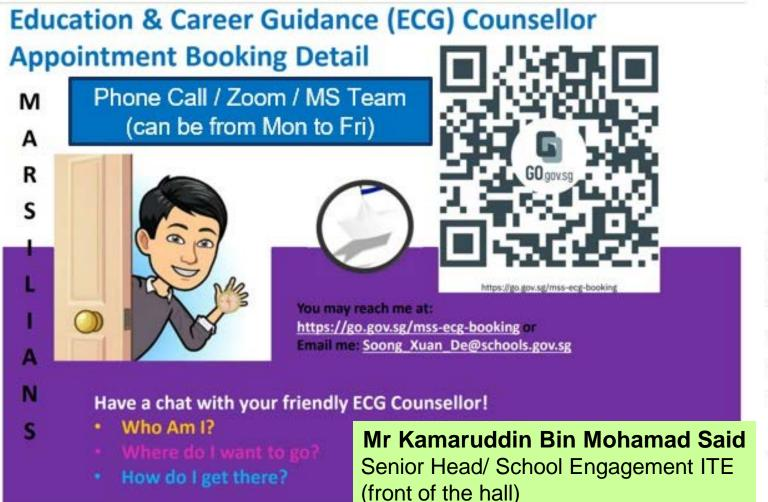
Do

- Have conversations with trusted adults who know you well to advise and guide you (parents, teachers, ECG Counsellor).
- Decide and act based on your options.

When you receive your results, you may experience a range of emotions.

Managing these emotions well will allow you to stay calm and make rational decisions.

ECG Counsellor Booking Appointment Details



If help is needed, please make an appointment quickly as you need to submit your 12 choices usually less than a week!

If your preferred date and time is taken up, just make an appointment first and Mr. Soong will reach out to you for another arrangement as soon as possible.

All the best to you!

Reaching out for support is a sign of strength

If you have questions about your options or are not coping well, you can reach out to trusted adults such as a parent/guardian, teacher, School Counsellor or ECG Counsellor. You can also talk to a trusted friend.

Who can we go to for ECG advice?



Make an appointment to speak with your ECG Counsellor in school

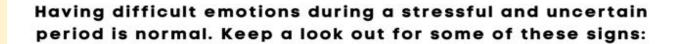
OR

Make an ECG counselling appointment via the ECG Centre @ MOE https://go.gov.sg/moe-ecg-centre



Keep a lookout for some of these signs in your peers or in yourself

How can we support one another?



- Deliberately avoiding others
- Increased irritability, restlessness, agitation, stress and anxiety
- Sending or posting moody messages on social media
- Talking about death or dying
- Reacting differently or gradually losing interest R in things they used to like
- E Eating more than usual or having a much reduced appetite
- Sleep pattern changes with difficulty falling asleep or oversleeping
- Slowing down of energy levels

If you notice any of these signs in yourself or your friends,

have a chat with your School Counsellor or teacher,

Or contact SOS 24-hour hotline at 1767 or SOS 24-hour CareText Whatsapp at 91511767 For cyber wellness related matters, call Help123 at 1800-612-3123* or email hello@help123.sg

*available only from Mon to Fri (excluding Public Holidays), from 9am - 6pm.



Supporting Your Friend

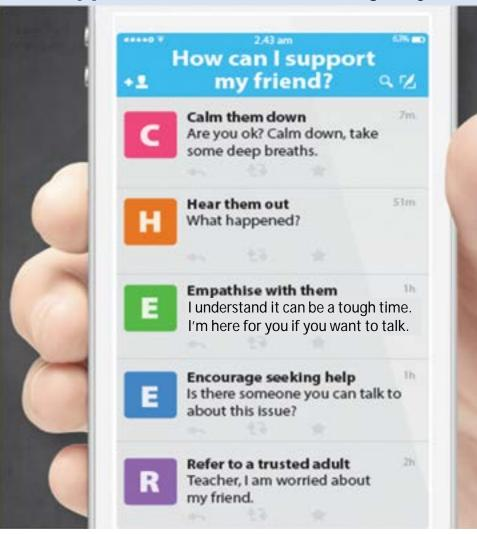
- We may each experience different emotions upon receiving the results.
- You can share your friends' joy by congratulating them.
- If your friends appear to be disappointed with their results, encourage them.
- Alert a teacher if you are worried for them.

Support is readily available for you.





Keep a lookout for your friends in distress. You can support them in the following ways:



Support is readily available for you.

There are other hotlines and chats available if you are more comfortable seeking help using these platforms. These can also be found in the infographic which you accessed earlier.



SOS provides round-the-clock emotional support for those in distress, thinking of suicide or affected by suicide.

Call: 1767 Whatsapp: 9151 1767 (24-hour helpline) (24-hour Care Text)

Community Health Assessment Team

(CHAT) provides personalised and confidential mental health checks and consultation for youths. To speak with a youth support worker, you can:

Visit: CHAT Hub at *Scape, 2 Orchard Link,

#04-01A

Call: 6493 6500/6501

Email: CHAT@mentalhealth.sg

mindline.sg is an online platform that provides tools, tips and resources to help you manage your health and wellbeing. Find out more at: www.mindline.sg



TOUCHline is a helpline to provide youths with emotional support and practical advice.

Call: **1800-377 2252**

Monday- Friday (Excluding Public Holidays): 9am – 6pm

Carey is an online platform by Care Corner that provides free mental health check-ins with mental health professionals. Find out more at: https://carey.carecorner.org.sg/

eC2 is an e-Counselling Centre where you can talk to a trained counsellor about the issues you are facing, right where you are.

Chat with a counsellor at:

www.ec2.sg

Monday – Friday (Excluding Public Holidays): 10am – 12pm & 2pm – 5pm

Details of Admissions Exercises

You can find the details of the various admissions exercises from the **Post-Secondary Admissions Exercises booklet** that can be downloaded from:

https://www.moe.gov.sg/post-

secondary/admissions

- DPP
- PFP
- Joint Intake Exercise 'N' / 'E'
- NAFA Foundation Programme



Post-Secondary Admissions Exercises

The various pathways you could explore after secondary school that provide opportunities for continuous learning



Release of N Level Results 2024

Form Teachers will issue:

- ► Original Result Slips
- ►GCE N Level Certificates
- Form N (for students eligible for DPP)
- ►ITE Admission & Course Information Brochure for January 2025 JIE
- ►CCA Record

Release of N Level Results 2024

- Please check that the particulars on the result slips are correctly printed.
- Please see Mr Suhadi by end of today if there is any required amendment to your personal particulars immediately after getting your result slip.

Release of N Level Results 2024

All students to collect additional items from Form Teachers:

- Report Books (if you have not collected)
- Health Booklets (if you have not collected)
- Personal Thermometers (if not collected)
- 2024 MSS School Year Book

4N(A) / 4N(T) Students going ITE

Apply for courses online

Deadline: Thursday, 19 Dec 2024, 5pm

IMPT: Do not miss the deadline! Apply early!

Computer Lab 1 @ Marsiling Secondary School

Opening timings:

Date	Timing	Teacher support
17/12/24 (Tuesday)		Mr Stephen Soong (Tues & Thurs) Mdm Fadzilah (Wed)
18/12/24 (Wednesday)	9 am – 12 noon	
19/12/24 (Thursday)		

Students promoted to Sec 5N

- Complete application form (green) collect from Form Teacher to be submitted to the office by Wednesday, 18 Dec 2024 (12.00pm)
- Sec 5 <19 pts(ELMAB3) & at least Grade 5 for subjects used in the computation.

Retention

- Decision is by Ministry
- To see Mr Nasim for application tomorrow onwards

Some pointers for JIE application

- Participate in the Main Phase application.
- Those who are unsuccessful for the EAE to apply for the first phase.
- Students are to exercise all 12 options during the application process.
- Refer to the ITE brochure for the important deadlines.
- N(A) students are on the same standing as the N(T) students during the ITE application.
- NT students with 0,1 pass can apply for the Enhanced Nitec Foundation prog (e-NFP)
- So please choose your courses wisely.

For those not reporting for Sec 5 in 2025

IPAD DMA REMOVAL

Backup iCloud on your iPad before Feb 2025



School Managed Apple ID will be removed by end of Feb 2025
@appleid.marsilingss.moe.edu.sg



The N-Level examination is not the end point.

It is part of your education journey.

THANK YOU & ALL THE BEST!



